## **SHELTER Atrium Tent**





Color for selection



Grey



Black

## **Atrium Tent-Gable 25m**

Available Profiles: 120x200x4mm
120x250x4mm
120x300x5mm

### Frame

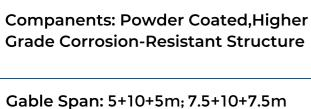
Powder Coated: Black/Gray

**Ornaments: Jeweled Lattice-Style** 

**Bubble-style** 

Material: Hard Pressed Extruded Alu-

minum Alloy 6061-T6



Eave Height: 3m/4m

Ridge Height: 9.2m/10.2m

Roof Pitch: 18°

Overhang: 500mm

Bay Distance: 5m

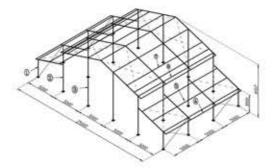
# Cover

**Specifications** 

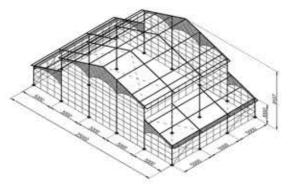
Roof: 950g/Sqm

Clear PVC With Black Trim

**Elevation: Horizontal Glass Wall or** 950g/Sqm Clear PVC With Black Trim



Frame



**Atrium Tent Frame** 

## **Atrium Tent**



LAKE PARTY



**COMMERCIAL PARTY** 



Length

**Unlimited** 

**LUXURY WEDDING** 



Eave height

Max. 4m(13ft)



**OPEN-AIR** 

Ridge height Max. 10m (33ft)

**CLEARANCE** 

**FESTIVAL SHOWING** 



Bay distance 5m (16ft)

Max. windload 120km/h (75mph)

## **CONTACT**

Span

Max. 30m(98ft)

US **United States Office** +1 424-254-9172 405 Via Chico Suite 1, Palos Verdes Estates, CA 90274

# admin@shelter-structures.com

CN China Office No 1, Huanghe Section, Songshan Road, Chaotian Industrial Zone, Shilou Town, Panyu District, Guangzhou, 511447